

THREE STATION A.D.A. WALL MOUNTED SINK WITH TUBULAR SUPPORTS

MANUAL OPERATED



Item #:	Qty #:	
Model #:		
Project #:		









FEATURES:

8 1/2" high backsplash.

5" sink bowl depth.

Two stainless steel "Z" brackets supplied each unit.

One K-6 3 1/2" rear basket drain.

Two tubular stainless steel support brackets that allow full clearance underneath.

Manual Operated: Six holes, 8" O.C. provided.

Faucet not included.

CONSTRUCTION:

All TIG welded.

Welded areas blended to match adjacent surfaces and to a satin finish.

Die formed tubular wall brackets.

MATERIAL:

All 14 gauge type "304" stainless steel.

1 5/8" tubular "304" stainless steel wall brackets.

Stainless steel gussets.

MECHANICAL:

Faucet holes 8" on center.

		# of Faucets Sink	# Of		Cu.
Model #	Length	Accommodates	Wall Supports	Wt.	Ft.
FS-WM-60-ADA	60"	3	2	100 Lbs.	22
		(Faucets Not Included)			



MULTI-STATION ACCESSORIES & REPLACEMENT PARTS Model **Description** QTY: **₩K-6** 3 1/2" Drain (1 1/2" I.P.S.) **F**K-13 Stainless Steel Soap Dispenser (Wall Mount Only) **K-101** 8" Swing Spout Splash Mt. Faucet Splash Mounted 3-1/2" Gooseneck Faucet (8" O.C.) **K-159 K-160** Splash Mounted 6" Swivel Spout Faucet (8" O.C.) FLOOR STANDING LEGS MODIFICATION Strainer Plate for 3-1/2" Drain **K-411** Converts Wall Mounted FS-WM SERIES Sink To A Free Standing Floor Unit. Extra H.D. 8" Splash Mounted Faucet **K-1118** K-316-LU Wrist Handles · Stainless Steel Legs with Flanged Feet · Sides and Rear Cross Bracing K-472 Faucet Hole Revision (Manual Faucet Operated Sinks Only) Fits Sink K-508 Model # Length QTY: Special Sizing Charge (Larger Size FS-CB-60 Cut Down To Smaller Size) 60" Adjustable Stainless Steel Flanged Bullet Foot TA-19

Ships UPS

Standard Faucets conform to NSF 61 Standard 9 and compliance to AB 1953 Standards.



Customer Service Available To Assist You 1-800-645-3166 8:30 am - 8:00 pm E.S.T.

For Orders & Customer Service:

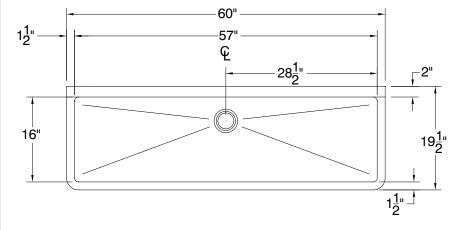
Email: customer@advancetabco.com or Fax: 631-242-6900

For Smart Fabrication™ Quotes: Email: smartfab@advancetabco.com or Fax: 631-586-2933

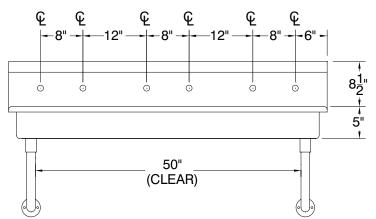
DETAILS and SPECIFICATIONS

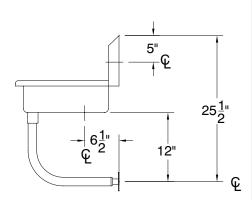
TOL ± .500" FITTINGS SUPPLIED AS SHOWN ALL DIMENSIONS ARE TYPICAL

FS-WM-60-ADA









100 Lbs.

