

Project:	AIA#
Item:	
Location:	SIS#
Approved:	

DD Draft Beer Equipment-Direct Draw Dispenser

DD36HC Solid Door Hydrocarbon Series





DD36HC-1-B

OPTIONS & ACCESSORIES

- Custom tower hole location
- Drip tray location option
- 1 Half keg option
- Wine models
- Faucet locks
- Glass rinser
- 3"-6" casters or 6" black legs
- 1-4 Tap tower
- 2, 3 & 4 way manifolds
- Remote option

3 Year Parts/Labor Warranty Additional 2 Year Compressor Warranty

CABINET CONSTRUCTION

- Exterior is wear resistant vinyl on steel in black or stainless steel finish
- Top is made from heavy-duty stainless steel including drip tray
- Interior is galvanized steel on walls and ceiling, reinforced floor and doorsill are heavy duty stainless steel
- Full electronic control

- Dual draft arm
- 3-in-1 Draft Solution uses a single stainless-steel tap to serve different beverages, such as wine, beer, and coffee (or other nonalcoholic beverages) through silver-lined, anti-microbial tubing that is 100% effective against the top 4 beverage spoiling bacteria
- 3" Stainless steel insulated dispensing tower
- Drain tube located at bottom front of cooler for connection to floor drain
- Self-closing door with lock
- Magnetic gaskets provide positive door seal
- Compressor available on left or right, specify at time of unit order
- Maintains product temperatures between 36°F and 38°F

REFRIGERATION SYSTEM

- Refrigeration system uses R290 refrigerant to comply with all environmental concerns
- Automatic, non-electric defrost
- Epoxy coated evaporator coil



3779 Champion Blvd., Winston-Salem, NC 27105 1-888-845-9800 Fax: 1-336-245-6453 Beverage-Air.com sales@bevair.com

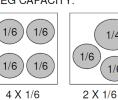


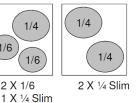
BEVERAGE-AIR

MODEL	DD36HC-1-B	DD36HC-1-S
EXTERNAL DIMENSIONAL DAT	A	1
Width Overall	36"	36"
Depth Overall	24 1/4"	24 1/4"
Height Overall	51 1/4"	51 1/4"
Number of Doors	1	1
Depth with Door Open 90°	48 3/4"	48 3/4"
Door Opening (in)	23 7/8" x 29"	23 7/8" x 29"
INTERNAL DIMENSIONAL DATA	4	
NET Capacity (cubic ft.)	8.31	8.31
Internal Width Overall (in)	24 1/4"	24 1/4"
Internal Depth Overall (in)	18 5/8"	18 5/8"
Internal Height Overall (in)	29 1/2"	29 1/2"
Number of 1/2 Kegs	1	1
ELECTRICAL DATA		
Full Load Amperes 115/60/1	2.5	2.5
REFRIGERATION DATA		
Horsepower	1/4	1/4
Capacity (BTU/Hr)*	1702	1702
WEIGHT DATA		
Gross Weight (Crated lbs)	250 lbs	242 lbs
Height - Crated	43"	44"
Width - Crated	39"	38"
Depth - Crated	26 1/2"	27"

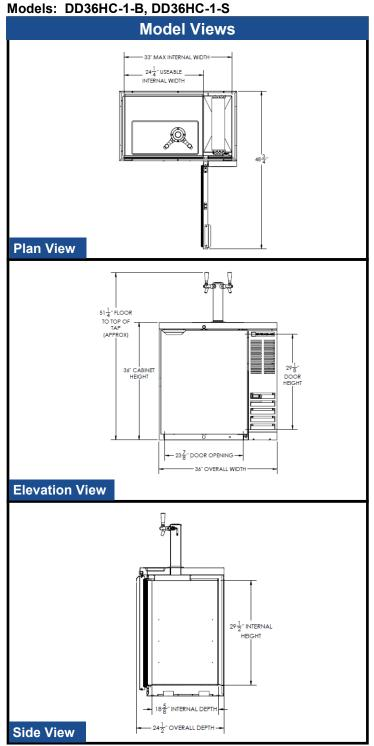
BM23/DD24/DD36 KEG CAPACITY:







Bar Equipment-Direct Draw Dispenser Solid Door



ELECTRICAL CONNECTION





Units pre-wired at factory and include 8' long cord and plug set.



an Ali Group Company



3779 Champion Blvd., Winston-Salem, NC 27105 1-888-845-9800 Fax: 1-336-245-6453 Beverage-Air.com sales@bevair.com