PF/SF Bins 05/04/18 Item # 13163



Features

- Protected by H-GUARD Plus Antimicrobial Agent H-GUARD
- Polyethylene bin liner for sanitary storage
- Sturdy construction for side-by-side or stacked ice machine installation
- Ice storage capacity from 250 lbs. up to 900 lbs.
- · Both surfaces are designed for easy cleaning
- Long lasting attractive appearance
- Foamed-in-place polyurethane insulation, in all bin walls and bottom, provides dependable ice storage
- · H-GUARD Plus Antimicrobial adds extra protection to the ice scoop (included)

BD Bins

• Fit 24" - 24 1/2" deep ice machine without top kit extension

2 Year Parts & Labor (Production prior to January 2012) 3 Year Parts & Labor (Production January 2012 and after) Valid in United States, Canada, Puerto Rico and U.S. Territories. Contact factory for warranty in other countries.

SHIZA	PF/SF Bin ICE STORAGE BIN SERIES	S
PF - PVC Coated SF - Stainless S	d Galvanized Steel Finish Steel Finish	
		4











Intertek CANADIAN ENERGY PERFORMANCE VERIFIED RENDEMENT ENERGETIQUE VERIFIE





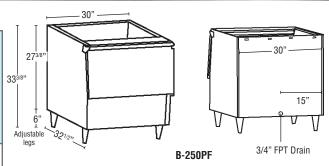
Model Number	Exterior Dimensions W x D x H*	Application Storage Capacity	Cubic Volume	Interior Dimensions W x D x H	Shipping Weight
B-250PF	30" x 32.3" x 33.4"	250 lbs.	10.30 ft ³	27" x 27.7" x 23.7"	130 lbs.
B(D)-300PF/SF	22" x 32.3" x 46"	300 lbs.	11.51 ft³	19" x 27.7" x 37.6"	135 lbs.
B(D)-500PF/SF	30" x 32.3" x 46"	500 lbs.	16.33 ft³	27" x 27.7" x 37.6"	155 lbs.
B-700PF/SF	44" x 32.3" x 46"	700 lbs.	24.77 ft ³	41" x 27.7" x 37.6"	200 lbs.
B-800PF/SF	48" x 32.3" x 46"	800 lbs.	26.90 ft ³	45" x 27.7" x 37.6"	210 lbs.
B-900PF/SF	52" x 32.3" x 46"	900 lbs.	29.59 ft ³	49" x 27.7" x 37.6"	220 lbs.

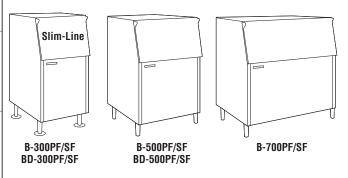
^{*}Height includes 6" legs

[†] Capacity based on volume x 30 lb/ft3 average density of ice.

Ice Machine Model Application

Too muumo mouer Approution									
	22" Width KM-340M KM-515M KM-600M KM-650M F-450M F-801M F-1002M	22" Width KMD-410M [†] KMS-822M [†] FD-650M-C [†] FD-1002M-C [†]	30" Width KM-901M KM-1340M KM-1601M KML Series F-1501M F-2001	30" Width KMD-460M‡ KMD-530M‡ KMD-860M‡ KMS-1402M* KMS-2000M*	44" Width 2 KM-340M 2 KM-515M 2 KM-600M 2 KM-650M IM-500S 2 F-450M 2 F-801M 2 F-1002M	44" Width 2 KMD-410M 2 KMS-822M 2 FD-650M-C 2 FD-1002M-C	48" Width KM-1301S KM-1400S KM-1601S KM-1900S KM-2100S KM-2500S		
Bins B-300PF/SF	_	N/A	N/A	N/A	N/A	N/A	N/A		
Bins B-250PF B-500PF/SF	NEED HS-2033	NEED HS-2033 & HS-2129	_	NEED HS-2129	N/A	N/A	N/A		
Bins B-700PF/SF	NEED HS-2035	NEED HS-2035 & HS-2130	NEED HS-2034	NEED HS-2034 & HS-2130	-	NEED HS-2130	N/A		
Bins B-800PF/SF	NEED HS-2035 & HS-2032	NEED HS-2035 & HS-2032/ 2131	NEED HS-2034 & HS-2032	NEED HS-2131 & HS-2034/2032	NEED HS-2032	NEED HS-2032 & HS-2131	_		
Bins B-900PF/SF	NEED HS-2035 & HS-2033	NEED HS-2035 & HS-2033/ HS-2132	NEED HS-2035	NEED HS-2132 & HS-2035	NEED HS-2033	NEED HS-2033 & HS-2132	NEED HS-2032		









No top kit necesary

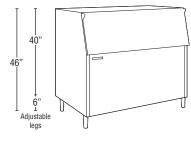
N/A Combination of ice maker and bin is not possible

BD Bins fit 24" - 24 1/2" deep ice machine without Top Kit extension.
†BD-300PF/SF: KMD-410M, KMS-822M, FD-650M-C, FD-1002M-C

BD-500PF/SF: KMD-460M, KMD-530, KMD-860

* Any KMS or FD on bin need Top Kit Extension (excludes KMS-830MLH):

- HS-2129 - for use with B-500 bins - HS-2131 - for use with B-800 bins - HS-2130 - for use with B-900 bins - HS-2132 - for use with B-900 bins



B-300PF/SF BD-300PF/SF B-500PF/SF BD-500PF/SF B-700PF/SF B-800PF/SF B-900PF/SF

Bin Height

Top Kits:

HS-2032 - 4" ABS Top Kit
HS-2033 - 8" ABS Top Kit
HS-2034 - 14" ABS Top Kit
HS-2035 - 22" ABS Top Kit
HS-2036 - (2) 4" ABS Top Kits
HS-2111 - 11.3" x 26.2" Stainless
Cover/Separator

HS-2148 - 30" x 3.1" Stainless Cover

HS-2160 - 2 KM-901M

