



DISHWASHER

SERVING THE FOOD INDUSTRY SINCE 1951

46-INCH HEAVY-DUTY DISHWASHER WITH 13.5 kW POWER

Item: 46489 Model: CD-KR-SR04DV

HIGH PERFORMANCE, HIGH-QUALITY HEAVY-DUTY DISHWASHER

FEATURES

- Maximum rack capacity of 80 racks per hour
- Stainless steel non-clogging wash and rinse impeller
- Automatic water fill; automatic start / stop
- Easy change hanging remote control panel
- 304L stainless steel for corrosion resistance
- Easily removable (large capacity) one-piece strainer



Product might not be exactly as shown.







DISHWASHER

46-INCH HEAVY-DUTY DISHWASHER WITH 13.5 kW POWER



FEATURES OF PROGRAMMABLE CONTROLLER

- Maximizes washing efficiency and provides a clean environment
- Minimum required wash and rinse temperatures
- Built-in electric heater (pre-heating 50 minutes) with powerful rinse pump
- Constant pressure and temperature
- Pumped liquid detergent and rinse agent
- Automatic pumped drain

STANDARD FEATURES

- Raises incoming water 59°F (15°C) → 180°F (82°C) hot water sanitizing
- Variable time cycles: 30 210 seconds
- Maximum rack capacity of 80 racks per hour
- Automatic water fill; automatic start / stop
- 3 factory preset options (80/72/60 racks per hour; 90/100/120 seconds per cycle): 40 seconds powerful wash | 10 seconds dwell time | 10 seconds hot water rinse | 30 seconds steam evaporation
- Stainless steel non-clogging wash and rinse impeller
- Easy change hanging remote control panel
- 304L stainless steel for corrosion resistance
- Either straight-through or corner applications
- Easily removable, large capacity, one-piece strainer
- Solid state, integrated LCD display controls with status indicators
- Low-noise and large output 2 HP washing pump
- Door coupled by stainless steel, spring counterbalanced handle
- Stainless steel bearing guide for ease of operation and long life
- Rotating/pressing rinse impellers both upper and lower; different feature rinse nozzles are easily removable and interchangeable for cleaning and inspection
- Door actuated start
- Service diagnostics
- Listed on US patent



PRODUCT SPECIFICATIONS

ITEM 46489 **MODEL** CD-KR-SR04DV **POWER** 13.5 kW **AMPS** 36.7 Amps **WASH PUMP POWER** 2 HP **MAXIMUM RACK** 80 Racks / hr. **CAPACITY VARIABLE TIME** 30 - 210 seconds CYCLE

CYCLE (SEC) 1 CYCLE WATER CONSUMPTION **HOT WATER TEMPERATURE ELECTRICAL DIMENSIONS (DWH)**

WEIGHT

90 seconds 1.42 gal. / 5.4L $59^{\circ}F (15^{\circ}C) \rightarrow 180^{\circ}F (82^{\circ}C)$ 220V / 60Hz / 3Ph 35" x 45.7" x 66.3" (86" (H) when open)

OMCAN INC.

lephone: 1-800-465-0234 ax: (905) 607-0234 E-mail: sales@ omcan.com Nebsite: www.omcan.com





Follow us to keep up to date with the latest news and offers

374 lbs. / 170 kg.











DISHWASHER

TECHNICAL DRAWINGS WITH DETAILED DIMENSIONS



LEGENDS

| HEIGHT | Door Open | 86" |
|----------|------------|-------|
| | Door Close | 66.3" |
| ELECTRIC | Α | 19.1" |
| | а | 11.7" |
| WATER | В | 23.3" |
| | b | 3.5" |
| DRAIN | С | 21.7" |
| | С | 3.97" |

Q = Electrical Supply Connection

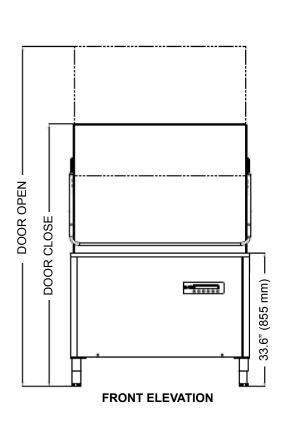
220V/60/3 / 36.7Amp Comes with 6 ft. (1.8 m) cord for direct connection

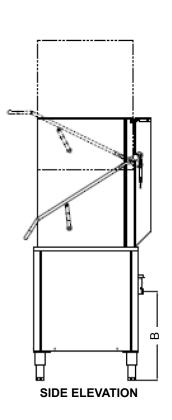
W = Fresh Water Connection

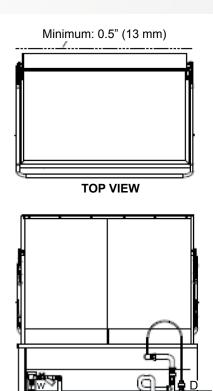
10 PSI - 40 PSI (0.7 kg / cm 2 - 2.8 kg / cm 2) Optimum water pressure - 15 PSI (1.0 kg / cm 2) Spry water hardness: 5 grains

D = Drain Hose Connection

Max. Height: 19.6" (498 mm)







OMCAN INC.

Telephone: 1-800-465-0234 Fax: (905) 607-0234 E-mail: sales@ omcan.com Website: www.omcan.com





Follow us to keep up to date with the latest news and offers

REAR VIEW









2020.E.O.E