

Item:	
Quantity:	
Project:	
	(

Pasta Cooker

Models: □ RPC-14



Gas Type: ☐Natural ☐ LP					
Elevation (if above 2000 ft.):					
Options and Accessories	_				
☐ Stainless steel tank cover					
☐ Stainless steel side splash guard					
☐ Stainless steel joiner strip					
☐ Full pot stainless steel basket for bulk cooking	ng				
48" quick disconnect and restraining cable					
☐ 5" swivel casters (set of four - 2 locking)					

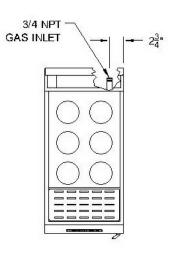
Standard Features

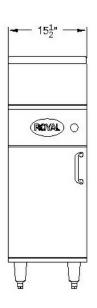
- All 316 stainless steel tank assembly
- Heavy gauge stainless steel base
- All stainless steel front and sides
- 6 individual stainless steel baskets
- Easy to use front mounted water control valve
- Front over flow keeps water clean and starch free
- Cast iron burners rated at 24,000 BTU/hr each
- Millivolt control system with 100% safety shut off
- Thermostatic control with 150°-300° F range
- 1¼" full port drain valve
- 6" high adjustable heavy duty legs
- Five year limited (prorated) warranty on S/S tank
- One year limited warranty, parts and labor

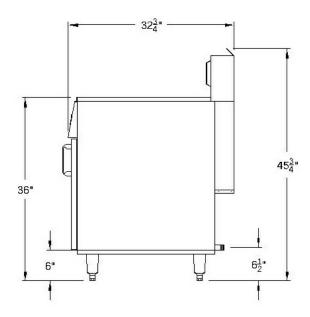




Pasta Cooker







Model Number	Cooking Area	Number of Burners	Total BTU	Ship Weight
RPC-14	13 5/8" x 14"	3	72,000	210 lbs.

Notes:

■ Burner rated at 24,000 BTU/hr each

Gas Connection:

3/4" NPT on the left hand rear of the appliance. No external pressure regulator required.

Gas Pressure:

4" W.C.	Natural Gas	
11" W.C.	Propane	

Clearances:

	Combustible	Non-Combustible	
Rear	6"	0"	
Sides	6"	0"	

Specify type of gas and altitude, if over 2,000 feet, when ordering.

Due to continuing product development to ensure best possible performance, these specifications are subject to change without prior notification.