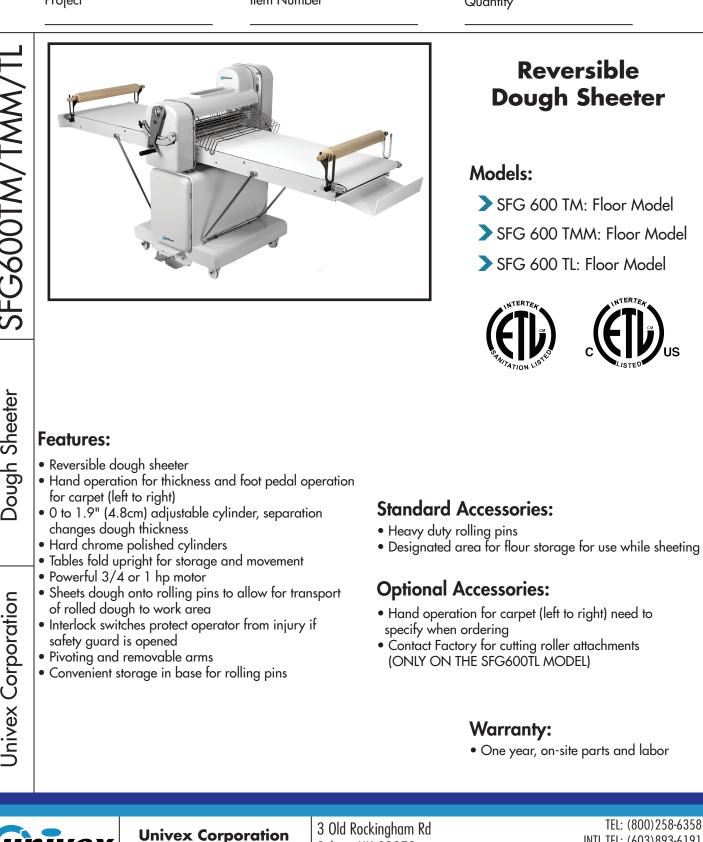


WE RAISE THE BAR. WE SET THE STANDARD.

Project

Item Number

Quantity



IIVex

www.Univexcorp.com

Salem, NH 03079

United States of America

INTL TEL: (603)893-6191

INTL FAX: (603)893-1249

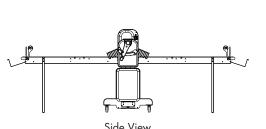
FAX: (800)356-5614

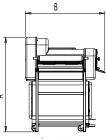


WE RAISE THE BAR. WE SET THE STANDARD.

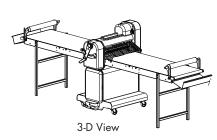
Reversible Dough Sheeter

SFG600TM/TMM/TL

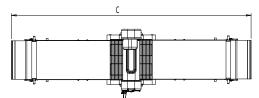








Side View



Plan View

Line drawing is the SFG600TMM SEG600TM SEG600TMM SEG600TL

	3F00001M	3FG0001/M/M	SFGOUUL	
А	111.2" (282.5cm)	145.91" (370.6cm)	127.95" (325cm)	
В	42.2" (107.2cm)	42.2" (107.2cm)	42.16" (107.1cm)	
С	50" (127cm)	50.28" (127.7cm)	50.28" (127.7cm)	

Other Dimensions					
Model	Base Length	Belt Width	Length Folded	Height Folded	Carpet Length
SFG600TM	29.625" (75.3cm)	23.75" (60.3cm)	43.375" (110.2cm)	58.375" (148.3cm)	46.5" (118.1cm)
SFG600TMM	29.625" (75.3cm)	23.75" (60.3cm)	Due to length of tables and for safety reasons, sheeters cannot be stored in folded position. 63" (160cm)		63" (160cm)
SFG600TL	29.625" (75.3cm)	23.75" (60.3cm)			63" (160cm)

Controls: Main power switch, emergency stop switch and direction control lever and foot pedal for forward and reverse table directions. Manually adjustable space between rolling cylinders adjusts in increments from 0" to 1.9" (0 to 4.8cm)

Drive: Chain drive

	NE	MA #: L-15-20)		
Optional Voltages: SFG600TM & SFG600TMM & SFG600TL:	E	lectrical In	form	ation (60Hz)
115/60/1	Model	Standard Voltage	Phase	hp(kW)	Amps
220/60/1	SFG600TM	220	3	0.75 (0.55)	2.60-7.35
400/60/1 400/60/3	SFG600TMM	220	3	1.00 (0.75)	4.48-9.11
	SFG600TL	220	3	1.00 (0.75)	4.48-9.11
			_	-	

Shipping Information			
Model	Net Weight	Shipping Weight	Overall Dimensions
SFG600TM	512 lbs. (232Kg)	622 lbs. (282Kg)	61.4" (156cm) H x 36.6" (93cm) W x 55.9" (142cm) D
SFG600TMM	573 lbs. (260Kg)	683 lbs. (310Kg)	72.8" (185cm) H x 35.4" (90cm) W x 56" (142cm) D
SFG600TL	661 lbs. (300Kg)	772 lbs. (350Kg)	72.8" (185cm) H x 35.4" (90cm) W x 56" (142cm) D



Univex Corporation www.Univexcorp.com

3 Old Rockingham Rd Salem, NH 03079 United States of America

TEL: (800)258-6358 INTL TEL: (603)893-6191 FAX: (800)356-5614 INTL FAX: (603)893-1249