

Outperform every day.

FORCED AIR COLD PAN DROP-INS



Forced Air Cold Pan Drop-ins

DESCRIPTION

Vollrath's made-in-the U.S.A Forced Air Drop-ins feature dual forced air that flows across two sides for more even and consistent chilling. A simple to operate On/Off switch can be custom mounted for operator convenience.

Modular drop-in orders cannot be canceled or returned.

WARRANTY

All models shown come with Vollrath's standard warranty against defects in materials and workmanship. Additional four years on compressor. For full warranty details, please refer to www.Vollrath.com.

Agency Listings



Meet NSF7 performance testing for open top refrigerated buffet units

Due to continued product improvement, please consult www.vollrath.com for current product specifications.



Outperform every day.

www.vollrath.com

ITEMS

ltem No. Description

- FAC-3 3 Pan Forced Air Cold Pan
- FAC-4 4 Pan Forced Air Cold Pan

Project:

Quantity:

Item Number:

FAC-5 5 Pan Forced Air Cold Pan

FEATURES

- Dual forced air flows across two sides for more even and consistent chilling
- On/off switch, with 4ft. (1.2 m) cord, can be mounted to any side of cabinet
- Shallow recess for more prominent food display
- Top is 18-gauge 300 series stainless steel, with a flat work surface around the opening and die stamped with full-perimeter drip edge. A molded breaker gasket is fitted under the drip edge.
- Seamless well is 18-gauge 300 series stainless steel
- Exterior housing is 18-gauge galvanized steel
- The inner well assembly is insulated with foamed-in-place polyurethane foam insulation
- Accepts food pans up to 7" (17.8 cm) deep
- Factory set cold control on compressor provides mini-defrost with every compressor cycle
- Condensing unit suspended below well
- 3/4" (1.9 cm) integral drain is standard
- Unit comes with 6 ft. (1.5 m) cord and plug and does not require hard wiring

CLEARANCE AND ENVIRONMENT REQUIREMENTS

- Countertop: Minimum 34" (86.4 cm) high
- **Clearance:**
- Three and Four Pan: zero on sides and bottom Five Pan: zero on sides, 3" (7.6 cm) below the compressor
- For best performance, prevent drafts and room air currents from disturbing the curtain of cold air immediately above the food pans.
- This unit is made for use in an ambient temperature below 86 °F (30 °C). Using in warmer temperatures will take unit out of NSF compliance. Modifying refrigeration parameters may void the warranty.
- Requires a minimum of 80 square inches for fresh air intake and a minimum of 80 square inches for exhaust. See back page for details.
- Must be used with adapter bars and/or templates.
- Indoor use only.

Approvals

Date

Technical Services techservicereps@vollrathco.com Induction Products: 800.825.6036 Countertop Warming Products: 800.354.1970 All Other Products: 800.628.0832

Forced Air Cold Pan Drop-ins





The Vollrath Company, L.L.C. 1236 North 18th Street Sheboygan, WI 53081-3201 U.S.A.

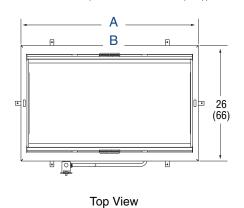
Customer Service: 800.628.0830 Canada Customer Service: 800.695.8560

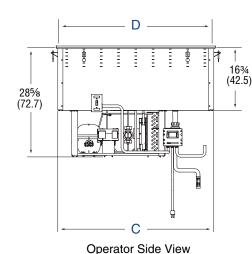
Main Tel: 800.624.2051 or 920.457.4851

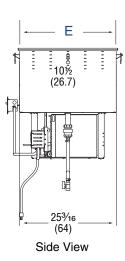
Main Fax: 800.752.5620 or 920.459.6573

FORCED AIR COLD PAN DROP-INS

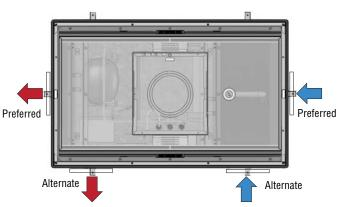
DIMENSIONS (Shown in inches (cm))







VENTING REQUIREMENTS



Customer supplied louvers must be installed in the surrounding cabinet to ensure adequate ventilation. One intake and one discharge louver are required. The preferred louver location is the short ends of the cabinet.

NOTE: Vollrath drop-ins are made to order and cannot be returned. It is the responsibility of the installer to ensure cut-outs on new installations are correct, or retrofit installation dimensions match up with Vollrath product dimensions. Vollrath will not guarantee that our models retrofit with specific competitive models (as competitive specifications can change without notice). We recommend countertop cut-outs be made after receipt of the Vollrath drop-in to ensure proper fit.

PAN PLACEMENT



For proper distribution of cold air over the food, the tops of the food pans/containers must be at least 1"(2.5) below the top surface of the unit.

Straight Blade Receptacle

SPECIFICATIONS

		Drop-in			Cutout									120V
ltem No.	Description	(A)	(B)	(C)	(D)	(E)	On/Off Switch	Louvers (2 Required)	Compressor (HP)	Refrigerant	Voltage	Amps	Plug	
FAC-3	3 Pan	41½ (105.4)	38 ⁷ ⁄ ₈ (98.7)	405⁄8 (103.5)	40¾ (103.5)				1/3			6		NEMA 5-15R
FAC-4	4 Pan	54¾ (139.1)	515⁄8 (131.1)	53¾ (135.6)	54 (137.2)	25¼ (64.1)	2¼ x 3½ (5.7 x 8.9)	8 x 10 (20.3 x 25.4)		R404A, 14 oz.	120	-	5-15P	NOTICE: Do NOT modify to cord or plug.
FAC-5	5 Pan	68 (172.7)	64¾ (163.5)	661⁄/8 (168)	67¼ (170.8)				1/2			9		Modifying any component m damage the
* Well	cutout must	have a 7	/8" (2.2 C	m) corn	er radius	3.								drop-in or cause injury, and will void the warranty.



www.vollrath.com

The Vollrath Company, L.L.C. 1236 North 18th Street Sheboygan, WI 53081-3201 U.S.A. Main Tel: 800.624.2051 or 920.457.4851 Main Fax: 800.752.5620 or 920.459.6573 Customer Service: 800.628.0830 Canada Customer Service: 800.695.8560

Technical Services techservicereps@vollrathco.com Induction Products: 800.825.6036 Countertop Warming Products: 800.354.1970 All Other Products: 800.628.0832

© 2016 The Vollrath Company L.L.C.

Form Number L36015 12/22/16 Printed in USA